### 2699 -BUILDING

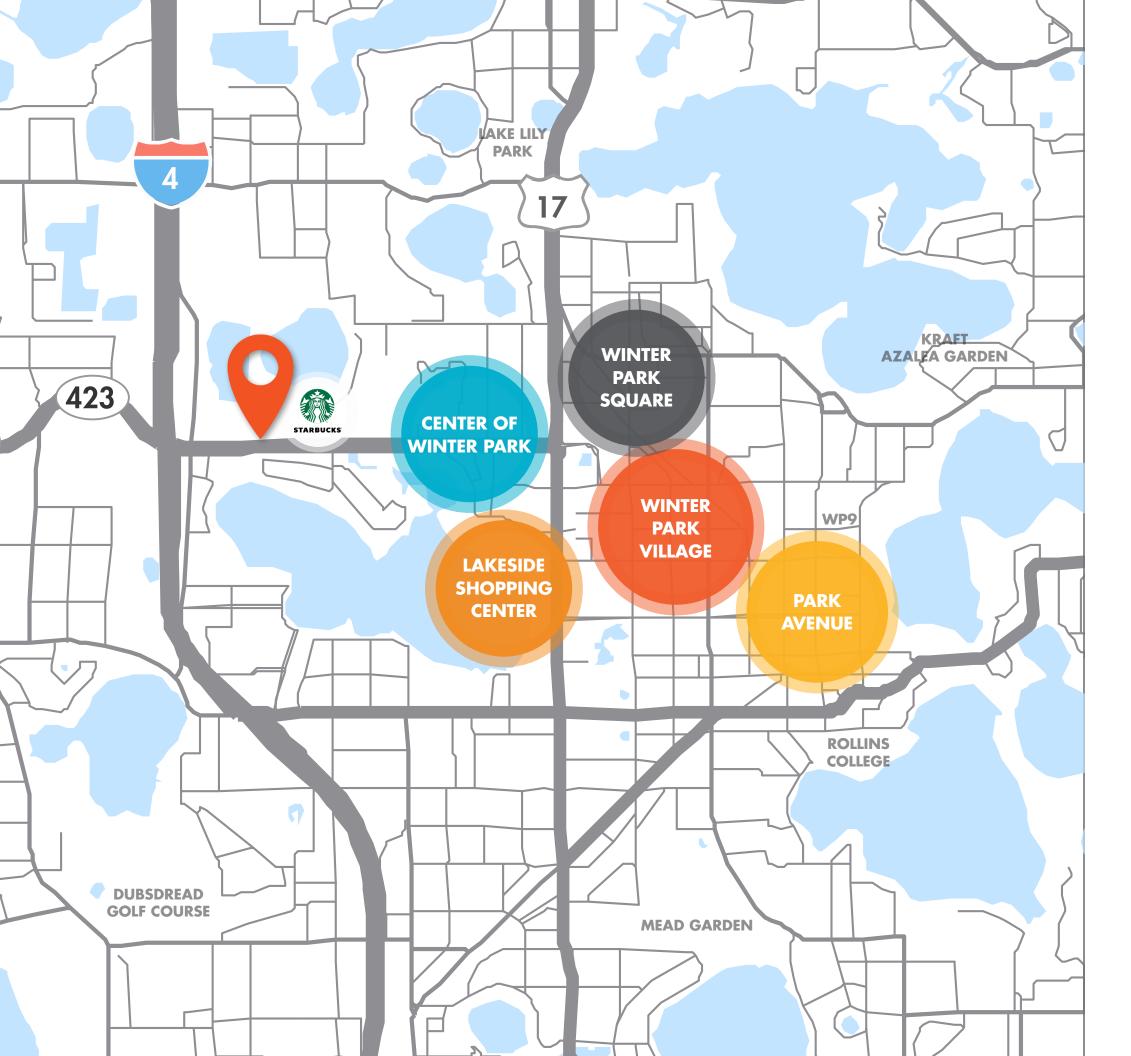
WINTER PARK OFFICE SPACE FOR LEASE





# THE GATEVVAY TO WINTER PARK

The 2699 building is an iconic building in Winter Park. It is situated at one of the most prominent intersections that enables quick access with efficient commute times. With its location as a core value, Owens Realty offers modern renovations to compliment and contribute to the area's energetic productivity and vibrancy. The building, originally built in 1974, will be transformed into a Class A office building, spanning six floors providing 89,316 SF. It's 2,000 SF shared terrace not only acts as a connection to the outdoors but as a walkway to the future retail development. A total of 347 parking spaces are available onsite. From ground level offices, incredible visibility and optimal views- The 2699 Building works for everyone.



#### **CENTER OF WINTER PARK**

Fleming's Prime El Potro Mexican

Zoe's Kitchen WaWa
Tropical Smoothie Home Goods
Thai Place Olive Garden

LA Fitness CVS
Five Below Ross
Blaze Pizza Michaels
Marshall's DSW
Petco Office Depot

Petco Ottice Depot
GNC Tamarind Restaurant

#### **WINTER PARK SQUARE**

Whole Foods Market Cafe Rio
Nordstrom Rack Mexican Grill
Sephora PNC Bank

#### **WINTER PARK VILLAGE**

Starbucks P.F. Changs

Cheesecake Factory Ruth's Chris Steak

Brio Tuscan Grille House
Another Broken Egg Ulta Beauty
Publix Regal Cinemas

Menchie's J. Jill

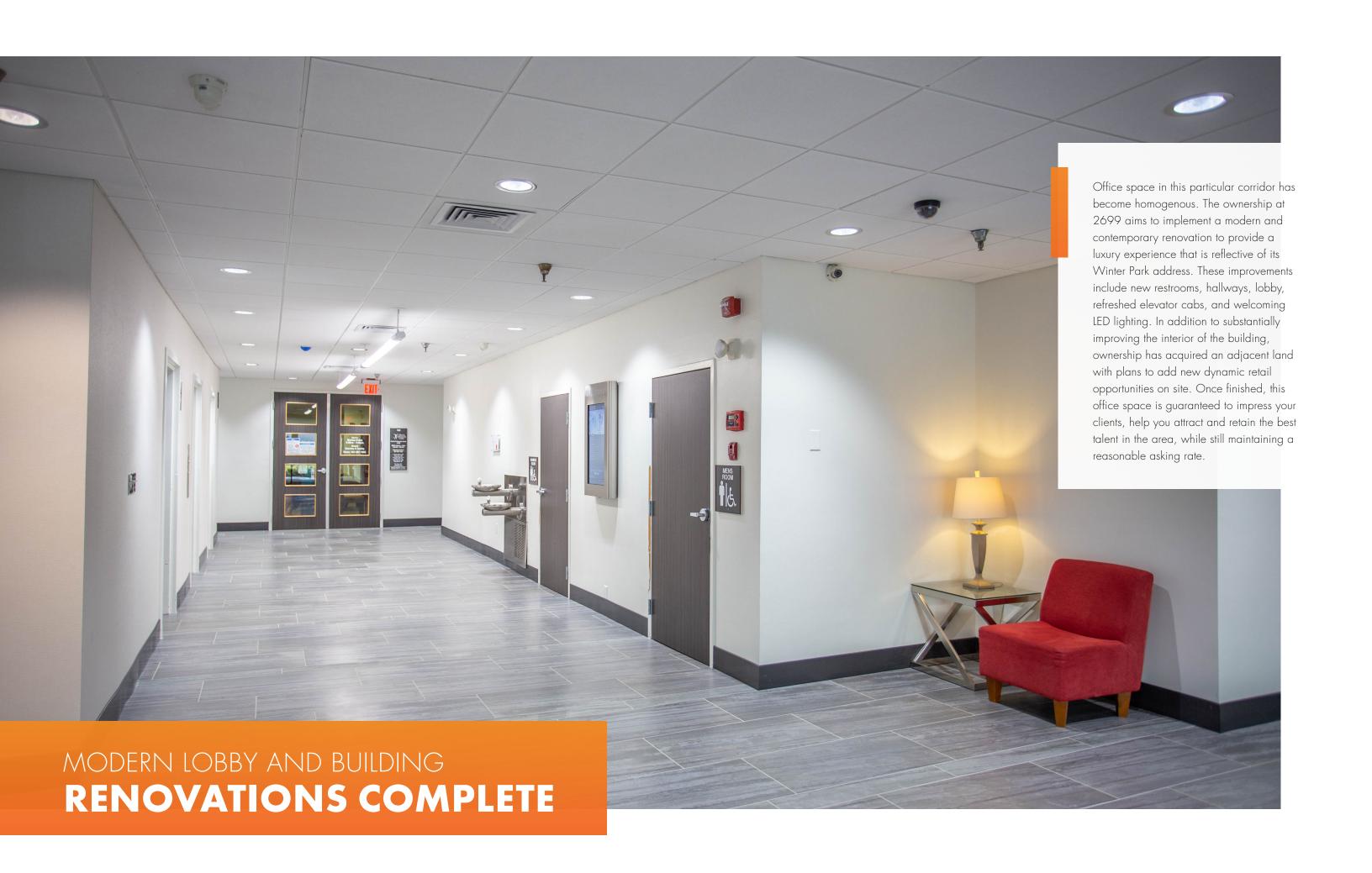
Hand & Stone Sakari Sushi
Adjectives Market Pier 1
Pizzeria Valdiano Bar Louie
Clean Juice Firefly Kitchen

### **LAKESIDE SHOPPING CENTER**

Trader Joe's Orange Theory
Shake Shack Spa 810
Jillycakes Guidewell

#### **PARK AVENUE**

Luma Restaurant
Prato
Starbucks
Briarpatch
Wine Room
310 Park South
Bosphorous
Pannullo's Italian
Le Macaron
Pottery Barn
Burgerfi
Starbucks
Orchid Thai
Pannullo's Italian
Boca Kitchen
Gap



# THE LOCATION & AMENITIES YOUR COMPANY DESERVES





BRAND NEW STARBUCKS
RIGHT NEXT DOOR



30+ DINING OPTIONS
WITHIN 10 MINUTES



**5 SHOPPING PLAZAS**WITHIN 10 MINUTES



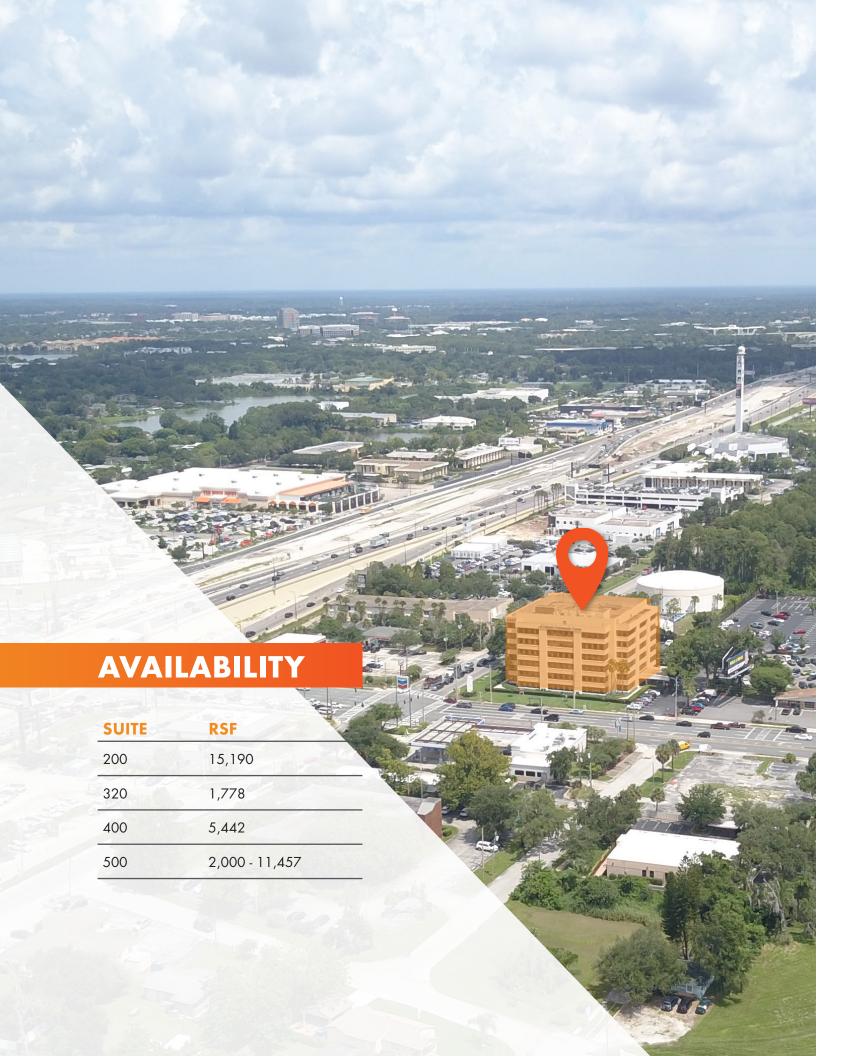
5:1,000 RSF PARKING RATIO



MONUMENT SIGNAGE
AVAILABLE



CENTRALLY LOCATED
WITH I-4 VISIBILITY & ACCESS





FOR MORE INFORMATION:  GABE DE JESUS			
407.650.1501  GABE.DEJESUS@FOUNDRYCOMMERCIAL.COM			
MARIA LOMBARDI 407.458.5880 MARIA.LOMBARDI@FOUNDRYCOMMERCIAL.COM			
IVAKIA.LOIVIBAKDI@FOONDRYCOIVIVIERCIAL.COIVI			

COMMERCIAL