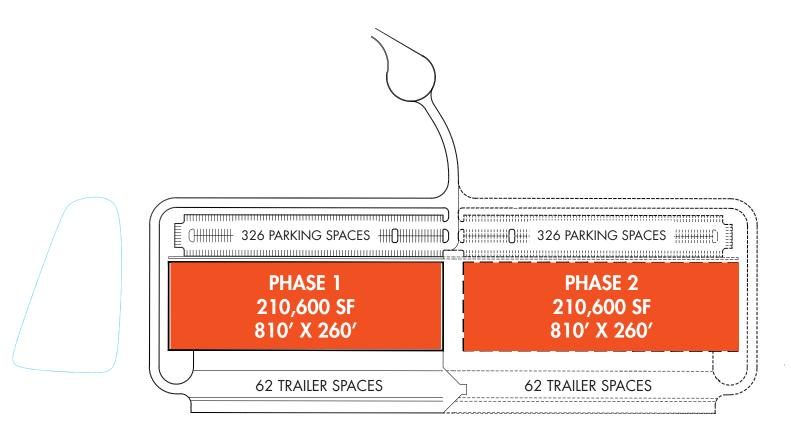


2100 WEST MARKET STREET SMITHFIELD, NC 27577

> CLASS A INDUSTRIAL SPACE FOR LEASE OR BUILD-TO-SUIT ±210,600 - 741,400 SF AVAILABLE

INDUSTRIAL SPACE FOR LEASE

SITE PLAN - REAR LOAD OPTION



FOUNDRY SAMET

2301 SUGAR BUSH ROAD SUITE 220 RALEIGH, NC 27612 FOUNDRYCOMMERCIAL.COM

INDUSTRIAL SPACE FOR LEASE

BUILDING FEATURES - REAR LOAD OPTION

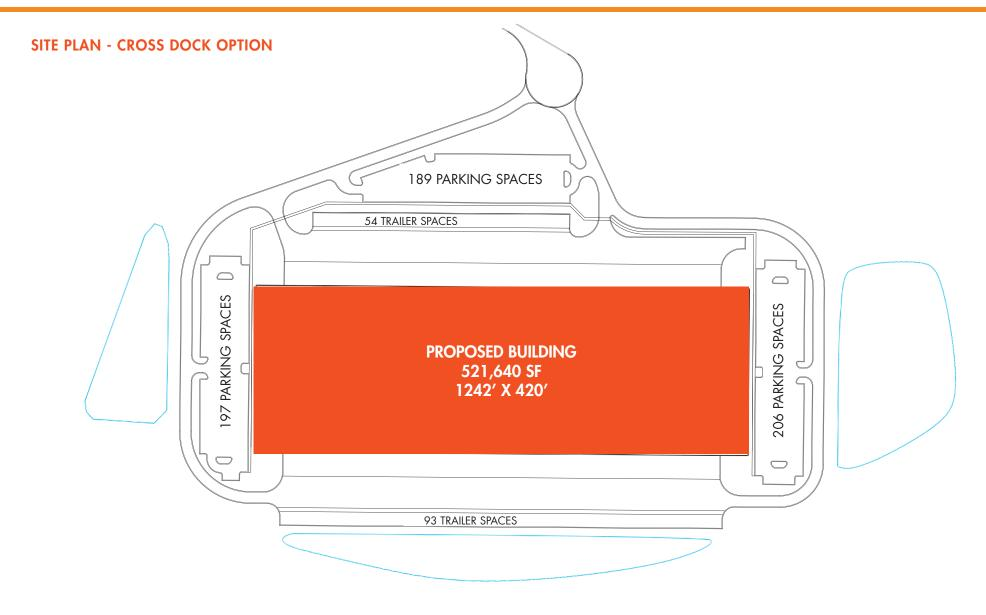
ADDRESS	2100 West Market Street Smithfield, NC 27577	
COUNTY	Johnston	
DATE AVAILABLE	Approximately 12 - 14 months from lease execution	
LEASE RATE	Call for pricing	
TICAM	TBD	
NCPIN	168519-61-6073	
ZONING	Light Industrial (LI) ZONING INFO	
NO. OF ACRES	±23.35 acres	
BUILDING DIMENSIONS	2 buildings 810' x 260'	
PARK TOTAL SF	±521,640 SF	
AVAILABLE SF	±521,640 SF (Divisible)	
BAY SIZE	Build-To-Suit	
EXTERIOR WALL MATERIAL	Concrete tilt-wall construction	
ROOFING MATERIAL	Per tenant's specifications	
FLOOR THICKNESS	Per tenant's specifications	
CEILING HEIGHT	Per tenant's specifications	

COLUMN SPACING	Per tenant's specifications	
SPRINKLER SYSTEM/TYPE	Per tenant's specifications	
SECURITY	Per tenant's specifications	
LOADING DOCK	Per tenant's specifications	
PAVED PARKING	326 parking spaces per building	
TRAILER PARKING/OUTSIDE STORAGE	62 trailer parking spaces per building	
TRUCK COURT DEPTH	TBD	
LIGHTING	Per tenant's specifications	
ELECTRICAL CAPACITY	TBD	
ELECTRICAL PROVIDER	Town of Smithfield Public Utilities	
NATURAL GAS SERVICE PROVIDER	PSNC	
WATER AND SEWER PROVIDER	Town of Smithfield Public Utilities	
TELECOM PROVIDER	CenturyLink	
HVAC	Per tenant's specifications	
FANS AIR CHANGES	Per tenant's specifications	

FOUNDRY SAMET

2301 SUGAR BUSH ROAD SUITE 220 RALEIGH, NC 27612 FOUNDRYCOMMERCIAL.COM

INDUSTRIAL SPACE FOR LEASE



FOUNDRY SAMET

2301 SUGAR BUSH ROAD SUITE 220 RALEIGH, NC 27612 FOUNDRYCOMMERCIAL.COM

INDUSTRIAL SPACE FOR LEASE

BUILDING FEATURES - CROSS DOCK OPTION

ADDRESS	2100 West Market Street Smithfield, NC 27577	
COUNTY	Johnston	
DATE AVAILABLE	Approximately 12 - 14 months from lease execution	
LEASE RATE	Call for pricing	
TICAM	TBD	
NCPIN	168519-61-6073	
ZONING	Light Industrial (LI) ZONING INFO	
NO. OF ACRES	±23.35 acres	
BUILDING DIMENSIONS	1242' x 420'	
PARK TOTAL SF	±521,640 SF	
AVAILABLE SF	±521,640 SF (Divisible)	
BAY SIZE	Build-To-Suit	
EXTERIOR WALL MATERIAL	Concrete tilt-wall construction	
ROOFING MATERIAL	Per tenant's specifications	
FLOOR THICKNESS	Per tenant's specifications	
CEILING HEIGHT	Per tenant's specifications	
COLUMN SPACING	Per tenant's specifications	

SPRINKLER SYSTEM/TYPE	Per tenant's specifications	
SECURITY	Per tenant's specifications	
LOADING DOCK	Per tenant's specifications	
PAVED PARKING	592 parking spaces	
TRAILER PARKING/OUTSIDE STORAGE	147 trailer parking spaces	
TRUCK COURT DEPTH	TBD	
LIGHTING	Per tenant's specifications	
ELECTRICAL CAPACITY	TBD	
ELECTRICAL PROVIDER	Town of Smithfield Public Utilities	
NATURAL GAS SERVICE PROVIDER	PSNC	
WATER AND SEWER PROVIDER	Town of Smithfield Public Utilities	
TELECOM PROVIDER	CenturyLink	
HVAC	Per tenant's specifications	
FANS AIR CHANGES	Per tenant's specifications	

FOUNDRY SAMET

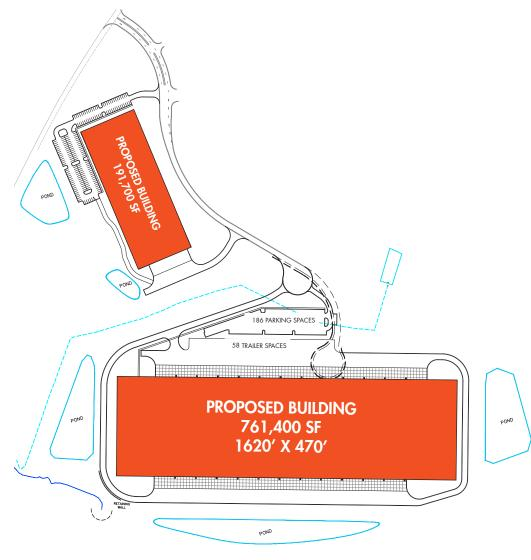
2301 SUGAR BUSH ROAD SUITE 220 RALEIGH, NC 27612 FOUNDRYCOMMERCIAL.COM

WEST SMITHFIELD BUSINESS PARK INDUSTRIAL SPACE FOR LEASE

SITE PLAN - CROSS DOCK OPTION

FOUNDRY

ESAMET



2301 SUGAR BUSH ROAD SUITE 220 RALEIGH, NC 27612 FOUNDRYCOMMERCIAL.COM

INDUSTRIAL SPACE FOR LEASE

BUILDING FEATURES - CROSS DOCK OPTION

ADDRESS	2100 West Market Street Smithfield, NC 27577	
COUNTY	Johnston	
DATE AVAILABLE	Approximately 12 - 14 months from lease execution	
LEASE RATE	Call for pricing	
TICAM	TBD	
NCPIN	168519-61-6073	
ZONING	Light Industrial (LI) ZONING INFO	
NO. OF ACRES	±23.35 acres	
BUILDING DIMENSIONS	1620' x 470'	
PARK TOTAL SF	±953,100 SF	
AVAILABLE SF	±953,100 SF (Divisible)	
BAY SIZE	Build-To-Suit	
EXTERIOR WALL MATERIAL	Concrete tilt-wall construction	
ROOFING MATERIAL	Per tenant's specifications	
FLOOR THICKNESS	Per tenant's specifications	
CEILING HEIGHT	Per tenant's specifications	
COLUMN SPACING	Per tenant's specifications	


Per tenant's specifications	
Per tenant's specifications	
Per tenant's specifications	
186 parking spaces	
58 trailer parking spaces	
TBD	
Per tenant's specifications	
TBD	
Town of Smithfield Public Utilities	
PSNC	
Town of Smithfield Public Utilities	
CenturyLink	
Per tenant's specifications	
Per tenant's specifications	

FOUNDRY SAMET

2301 SUGAR BUSH ROAD SUITE 220 RALEIGH, NC 27612 FOUNDRYCOMMERCIAL.COM

WEST SMITHFIELD BUSINESS PARK INDUSTRIAL SPACE FOR LEASE

AERIAL

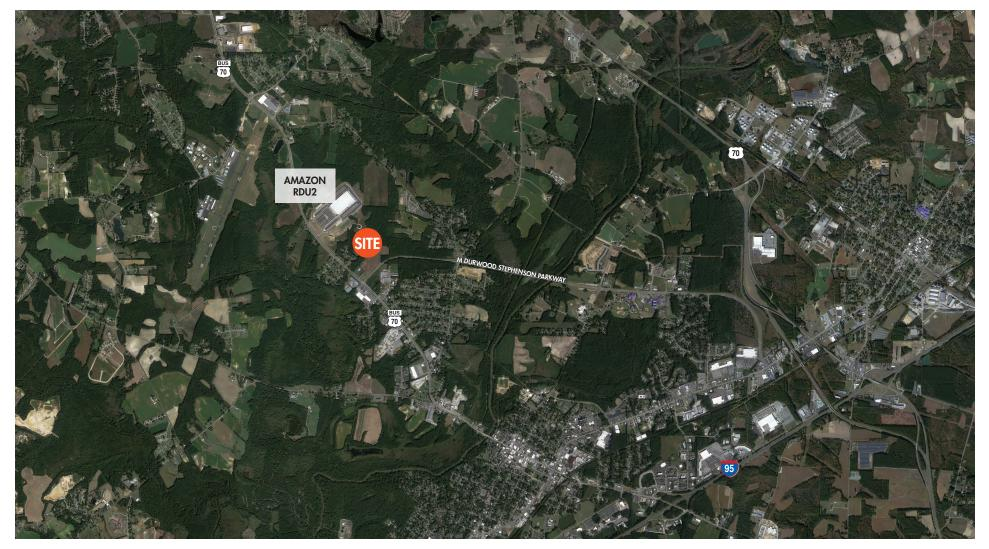




2301 SUGAR BUSH ROAD SUITE 220 RALEIGH, NC 27612 FOUNDRYCOMMERCIAL.COM

WEST SMITHFIELD BUSINESS PARK INDUSTRIAL SPACE FOR LEASE

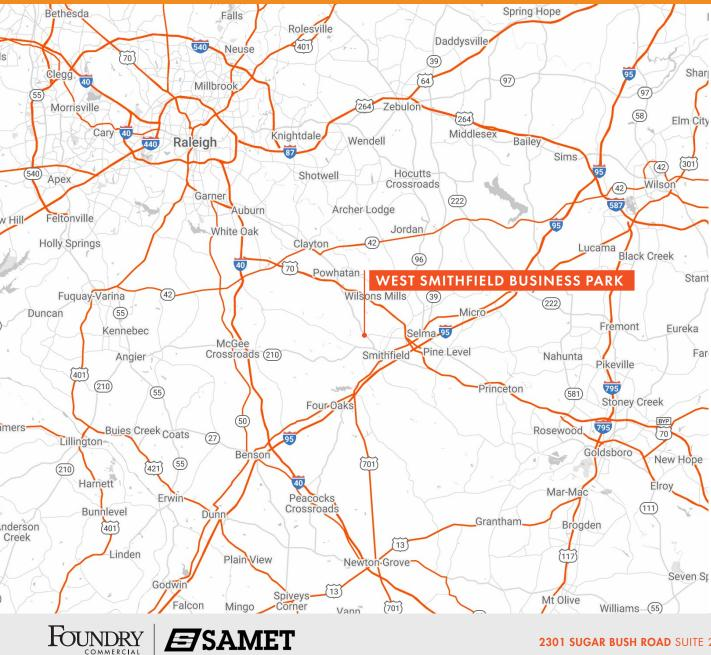
AERIAL



FOUNDRY SAMET

2301 SUGAR BUSH ROAD SUITE 220 RALEIGH, NC 27612 FOUNDRYCOMMERCIAL.COM

INDUSTRIAL SPACE FOR LEASE



LOCATION & ACCESS

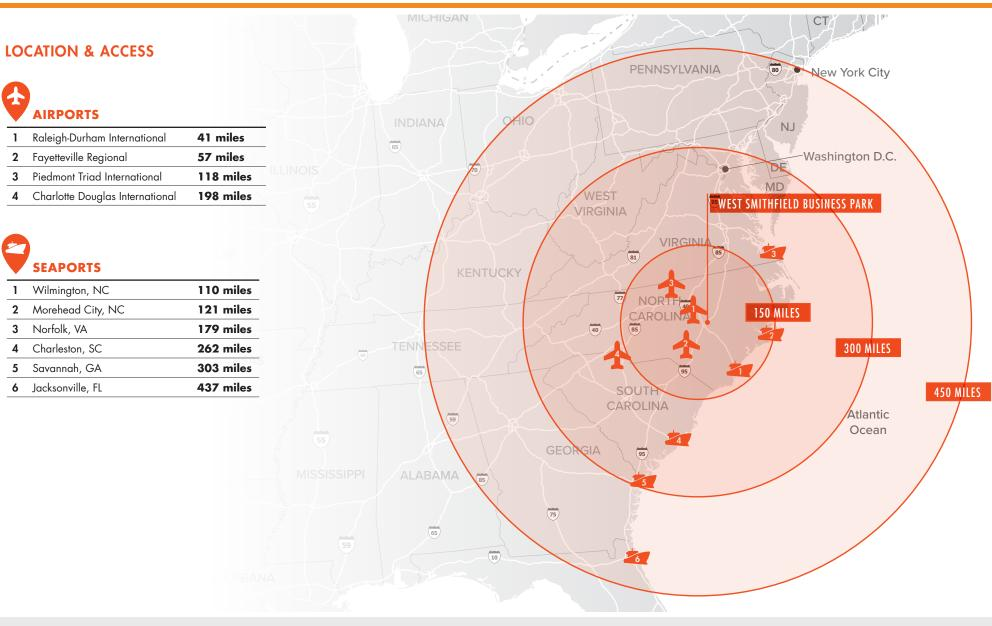
INTERSTATES

Uninterrupted distribution to every major market in the United States

95	Interstate 95	4 miles
70	US Highway 70	4 miles
540	Interstate 540	22 miles
440	Interstate 440	23 miles
40	Interstate 40	13 miles
1	US Highway 1	30 miles
85	Interstate 85	53 miles
87)	NC Highway 87	58 miles

2301 SUGAR BUSH ROAD SUITE 220 RALEIGH, NC 27612 FOUNDRYCOMMERCIAL.COM

INDUSTRIAL SPACE FOR LEASE



FOUNDRY SAMET

2301 SUGAR BUSH ROAD SUITE 220 RALEIGH, NC 27612 FOUNDRYCOMMERCIAL.COM

owned by



LEASED BY



2301 SUGAR BUSH ROAD SUITE 220 RALEIGH, NC 27612

OUNDRYCOMMERCIAL.COM

JORDAN

SENIOR ASSOCIATE, INDUSTRIAL SERVICES JORDAN.RIVES@FOUNDRYCOMMERCIAL.COM 336.688.4702

JEFF STEPHENS, SIO

SENIOR VICE PRESIDENT, INDUSTRIAL SERVICES JEFF.STEPHENS@FOUNDRYCOMMERCIAL.COM

919.302.6985

JACKSON RIVES

PRINCIPAL, INDUSTRIAL SERVICES

JACKSON.RIVES@FOUNDRYCOMMERCIAL.COM 919.656.2816