

DESCRIPTION

The subject property is located on S. Breed Street, 2 miles east of downtown Los Angeles in the vibrant cultural and historic district of Boyle Heights. The subject property is easily accessible via merging of the 5, 10, and 101 Freeways, and one block from the Soto Light Rail Station. The subject property is adjacent to Breed Street Elementary and surrounded by low-medium density residential.

The property is currently used as a religious facility and comprised of one building totaling 10,343± SF. The property includes a sanctuary that can seat up to 300, plus additional balcony seating, multiple meeting rooms, and a kitchen. There is street parking available.

BUILDING FEATURES	
BUILDING SIZE	10,343± SF
ACREAGE	0.20± AC
USE	Religious Facility
ZONING	RD2-1-CUGU
YEAR BUILT	1914
COUNTY	Los Angeles
APN	5183-010-018
PRICE	Undisclosed

FOR MORE INFORMATION, PLEASE CONTACT:

CHRIS BURY | 949.939.6238 Partner, Senior Vice President Chris.Bury@foundrycommercial.com Licensed Real Estate Broker CHARLIE HOWARTH | 949.542.9484
Senior Associate
Charlie.Howarth@foundrycommercial.com
licensed Real Estate Broker




PHOTOS











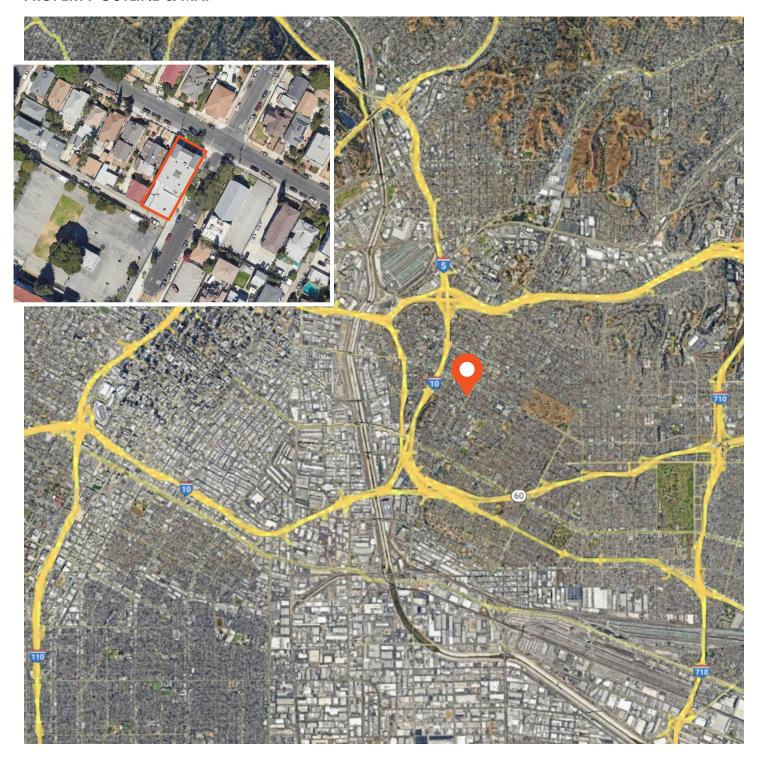


FOR MORE INFORMATION, PLEASE CONTACT:

CHRIS BURY | 949.939.6238 Partner, Senior Vice President Chris.Bury@foundrycommercial.com Licensed Real Estate Broker CHARLIE HOWARTH | 949.542.9484 Senior Associate Charlie.Howarth@foundrycommercial.com Licensed Real Estate Broker

FOUNDRY

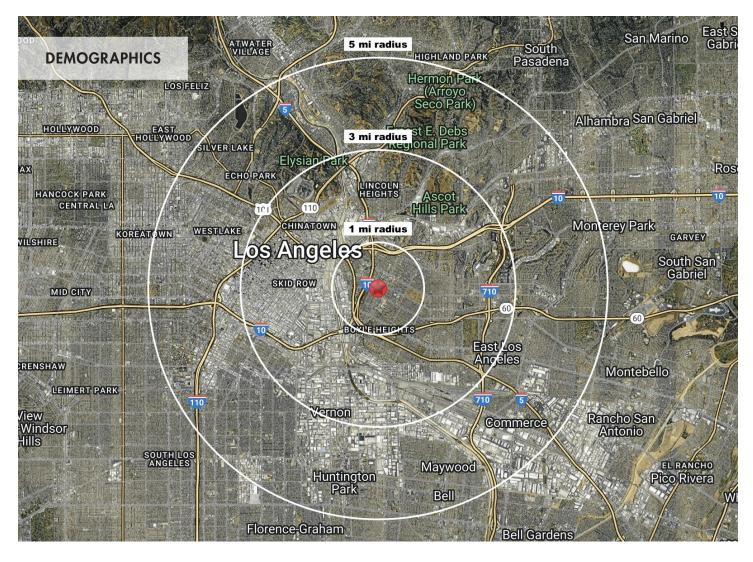
PROPERTY OUTLINE & MAP



FOR MORE INFORMATION, PLEASE CONTACT:

CHRIS BURY | 949.939.6238 Partner, Senior Vice President Chris.Bury@foundrycommercial.com Licensed Real Estate Broker CHARLIE HOWARTH | 949.542.9484 Senior Associate Charlie.Howarth@foundrycommercial.com Licensed Real Estate Broker





1 MILE RADIUS -



53,232

ESTIMATED POPULATION 2023



34.9 MEDIAN AGE



\$600,679

MEDIAN HOME VALUE 2023



10,009
TOTAL EMPLOYEES



\$80,050

AVG HOUSEHOLD INCOME

3 MILE RADIUS -



312,511

ESTIMATED POPULATION 2023



35.7 MEDIAN AGE



\$676,846

MEDIAN HOME VALUE 2023



259,795
TOTAL EMPLOYEES



\$86,831

AVG HOUSEHOLD INCOME

5 MILE RADIUS -



1.02 M

ESTIMATED POPULATION 2023



35.0 MEDIAN AGE



\$*7*15,*77*1

MEDIAN HOME VALUE 2023



465,998 TOTAL EMPLOYEES



\$91,236

AVG HOUSEHOLD INCOME

FOR MORE INFORMATION, PLEASE CONTACT:

CHRIS BURY | **949.939.6238**Partner, Senior Vice President
Chris.Bury@foundrycommercial.com

Licensed Real Estate Broker

CHARLIE HOWARTH | 949.542.9484

Senior Associate

Charlie. Howarth@foundrycommercial.com

Licensed Real Estate Broker

